
### Information for you:





#### With thanks to:

People in Partnership Images by: Hertfordshire Partnership NHS Foundation Trust, Photosymbols and Focus





# About this form



### This Report it Form is to report Crime and **Hate Crime and Incidents**

The Report it Form comes with the Reporting Book

The Report it Form is to help you say what has happened

Use the **Report it Form** to **Tell someone** if something bad has happened. You can get help to Report it



### Report it when:

- something is wrong
- someone has made you feel bad or you are hurt
- someone else feels bad or has been hurt
- a crime has happened
- you think it is a Hate Crime



## Say No to Hate Crime

### Report it

**Tell the police** if anyone hurts or harms you or someone else

If someone is hurt or help is needed fast

Do not fill in the form - get help first

In an emergency call 999





You are a witness • if you saw or heard it happen to someone else

You are a third party reporter or supporter • someone asked you to report it for them • someone told you about it and you want to report it



This form will only be shown to other people if:







## **Tell someone**



# About this form

### Anyone can report Hate Crime

You are a victim • if it happens to you

What you say on the **Report it Form** is **confidential** 

It will be kept private and safe

#### It is up to you to say who can look at this form

• the law or court says so • you or someone else are in danger

## You can ask for help to Report it

You can ask for help to fill in this form

There are lots of people who can help you fill it in

There may be a **reporting centre** near to you

The **police will help** you fill in this form





3

# How to Report it

To help you Report it and to say what has happened you can tick the red boxes



It is best, to use your own words or pictures to say what has happened if you can. Use the empty boxes on each page to do this.



You can write or draw in the box

There are pictures to help you report it and to help you say what has happened

You can mark the picture or tick the red box in the picture that most says what you want to say

# What happened

Say in your own words or draw what happened



These colours to help you say what has happened



Called names





#### Write or draw in the box to Say more





### What was said









## They said they will hurt

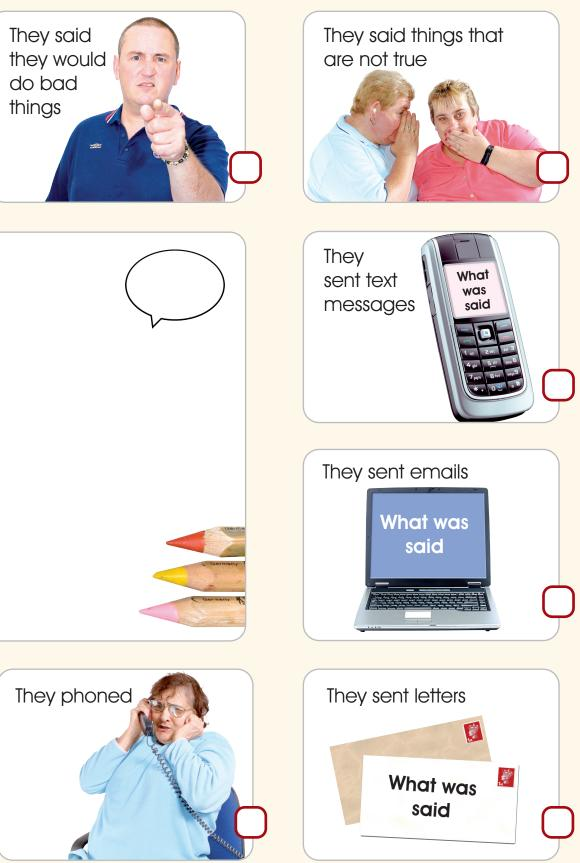


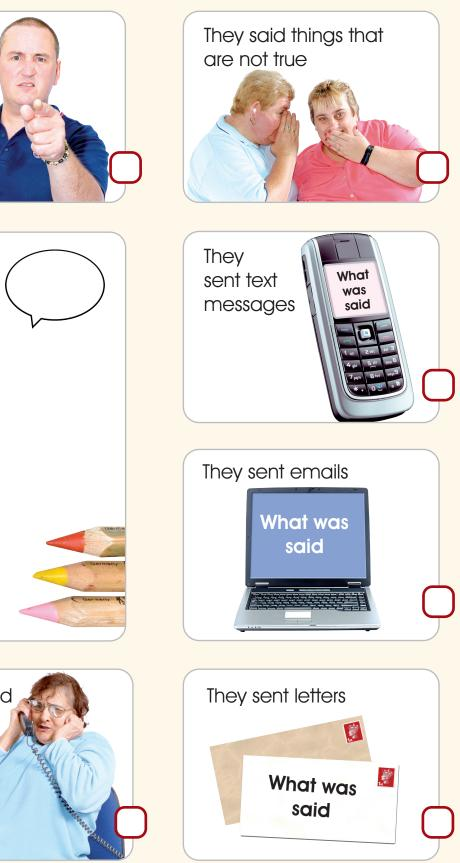
#### Questions to help you:

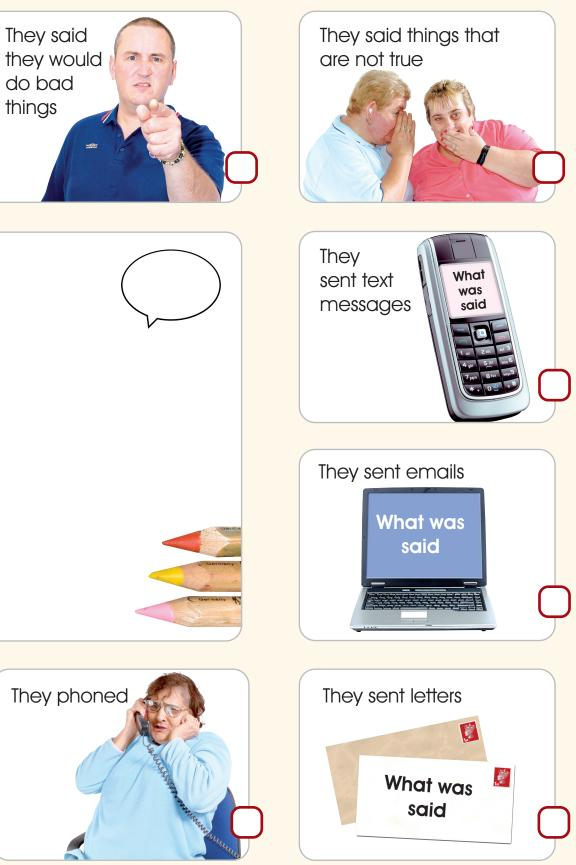
What did they say? Has it happened before?













7

-0

### What did they do
















**Questions to help you:** Has it happened before?











# What happened What did they do





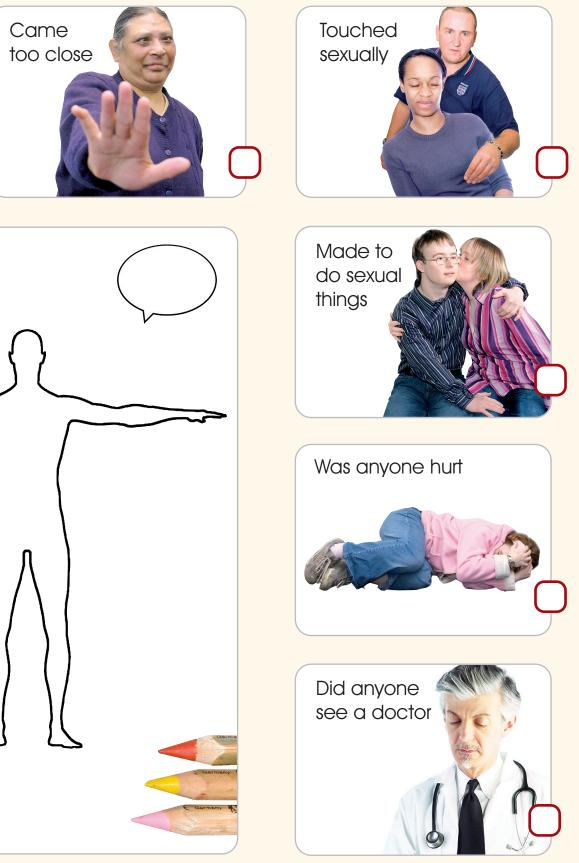
-0

9

### What did they do











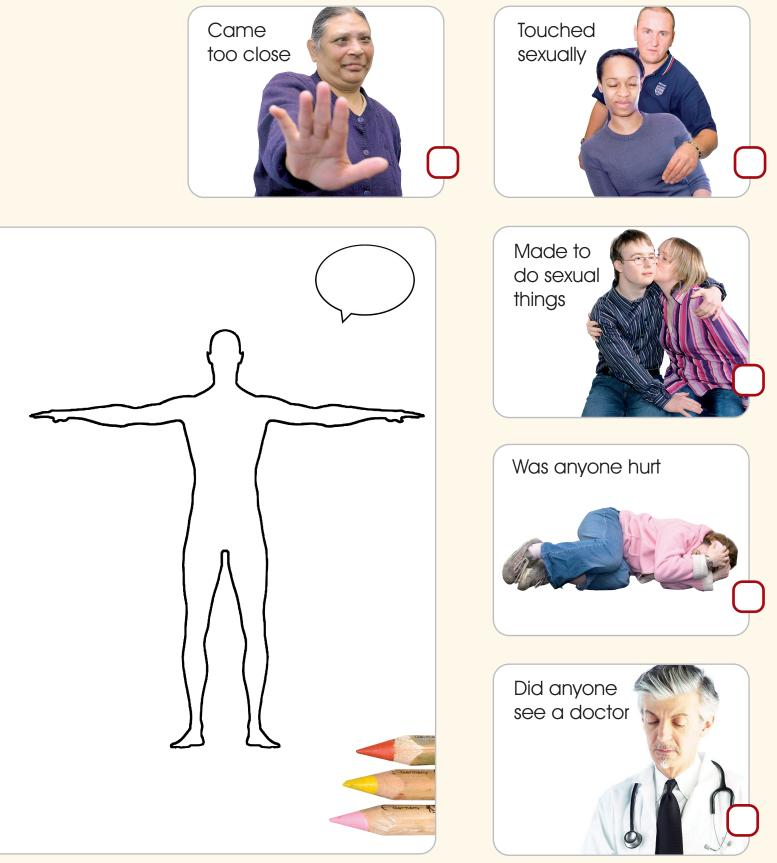






### Questions to help you:

Has it happened before?



# What happened What did they do

### What did they do











→ Write or draw in the box to **Say more** 

#### Questions to help you:

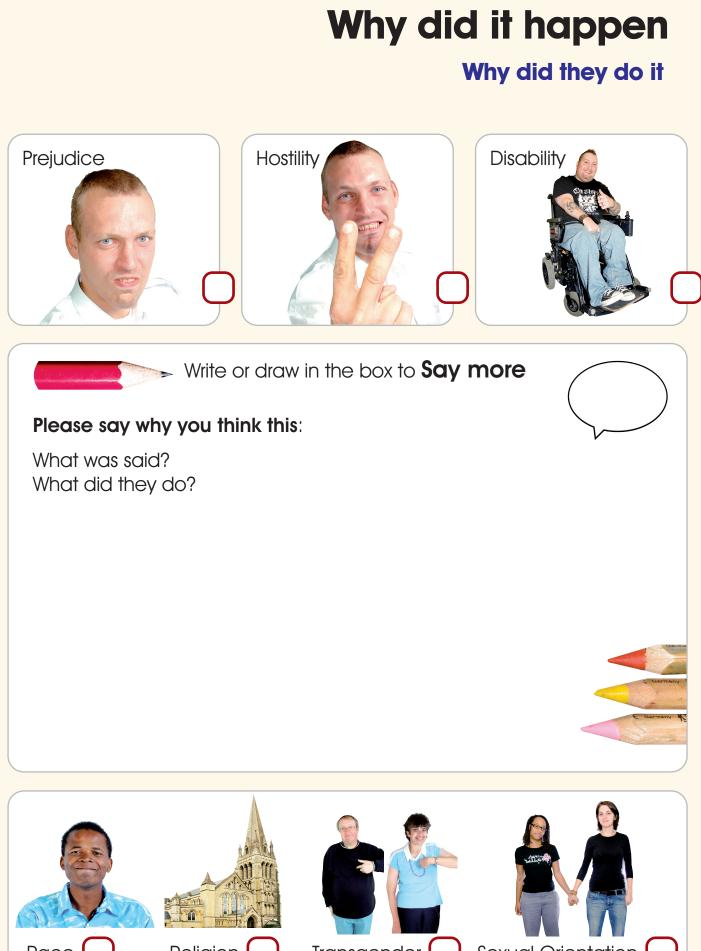
Has it happened before?

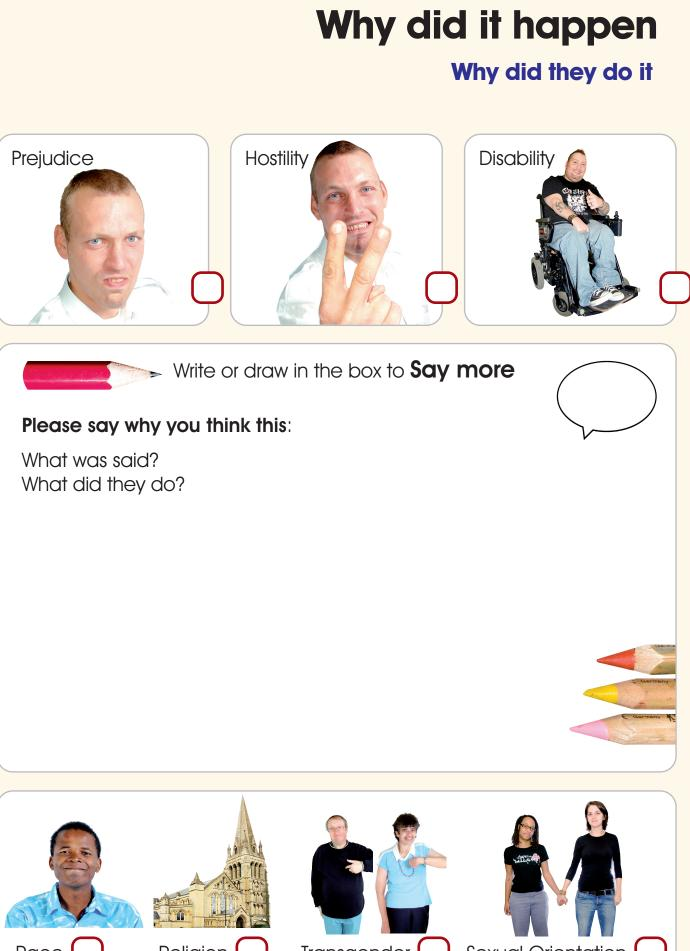














# Where did it happen

It was...







#### In the street



#### In the park

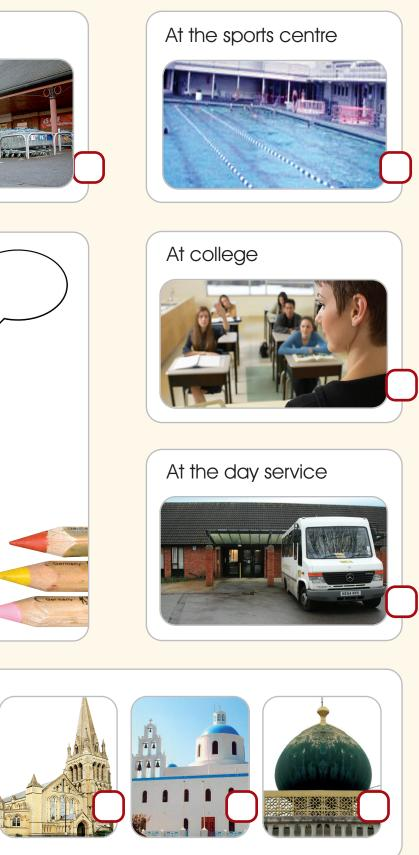


#### In the cinema









## Write or draw in the box to **Say more**



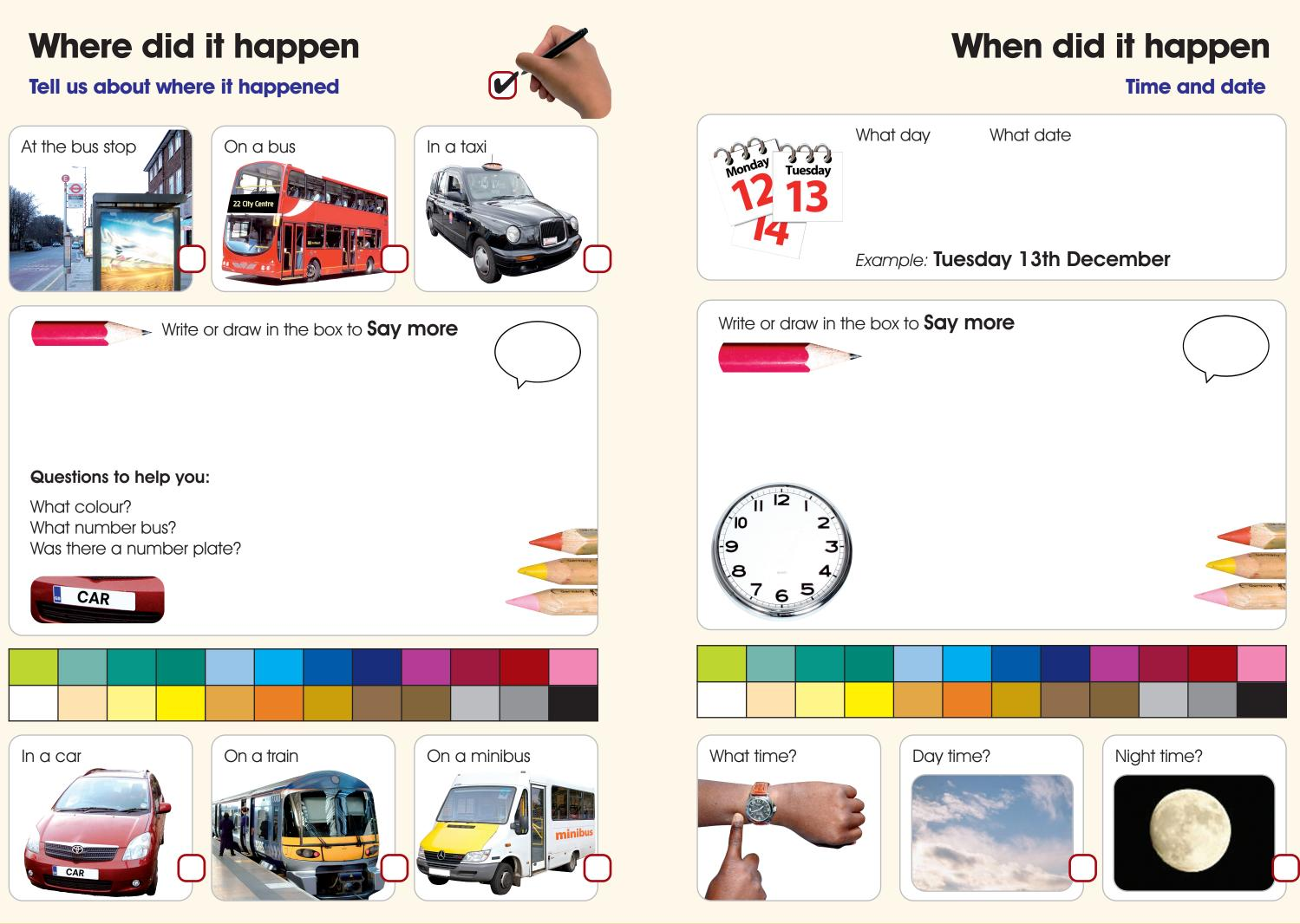


# Where did it happen

### Tell us about where it happened



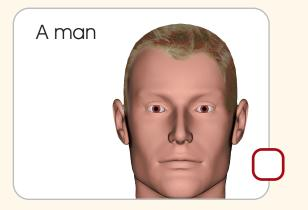
-





# Who did it Were they







Write or draw in the box to **Say more** 











Questions to help you:
















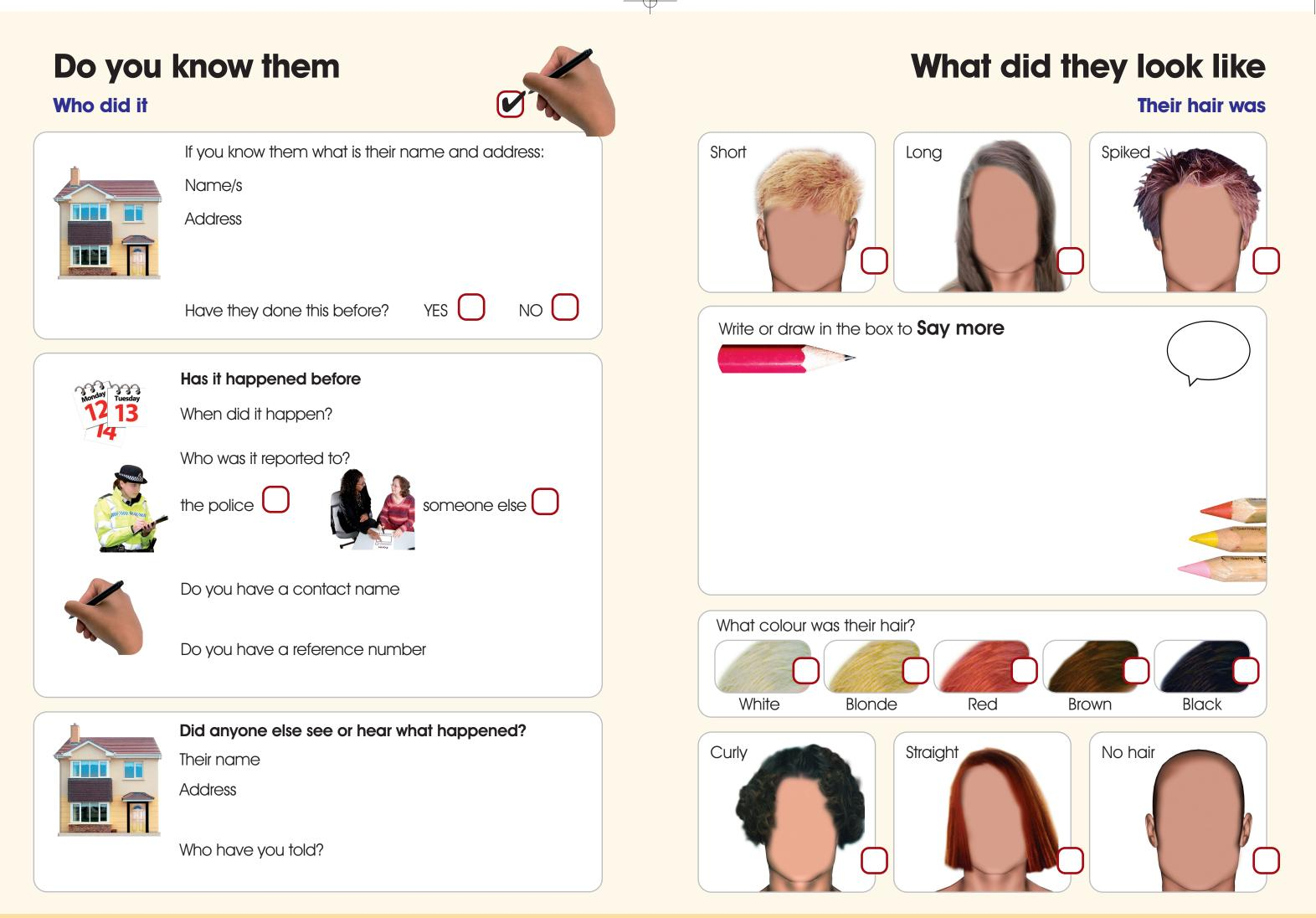








-





# What did they look like

**Describe them** 







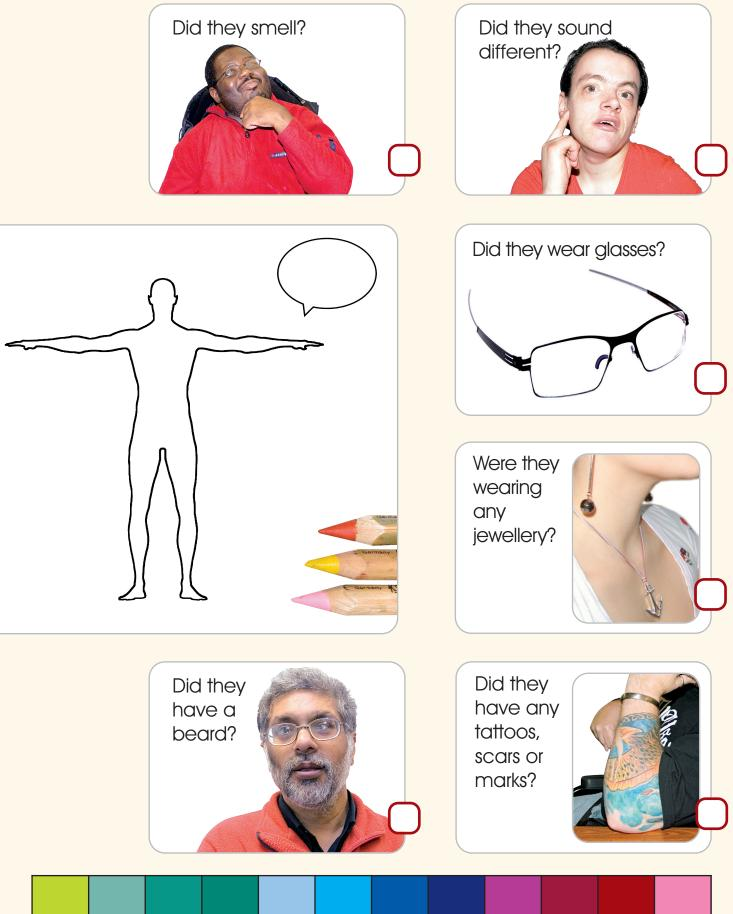


How tall were they?

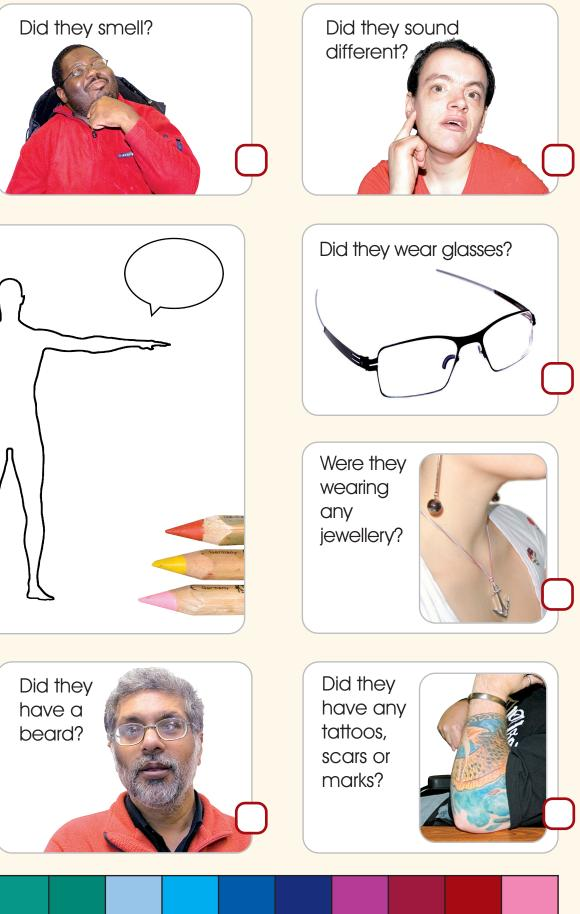
Taller than me

Shorter than me









# What did they look like

### **Describe them**



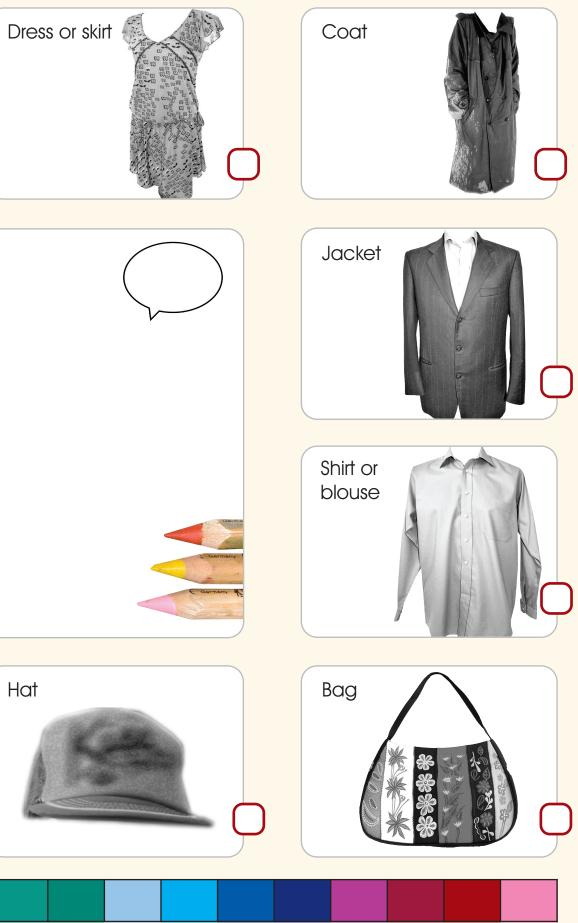
# What were they wearing

### They were wearing











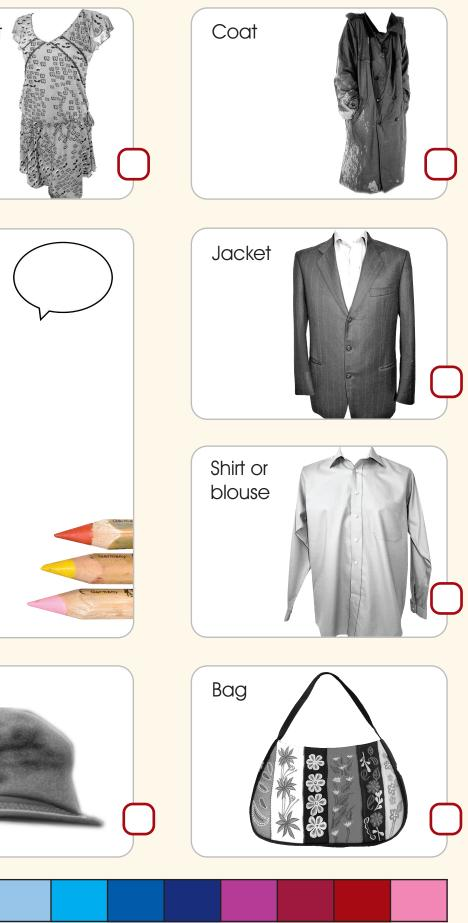


### Write or draw in the box to **Say more**



#### Questions to help you:

What sort? What colour? Any pictures/words on clothes?





# What were they wearing

### They were wearing



# How did they travel

### **Did they travel**



Write or draw in the box to Say more

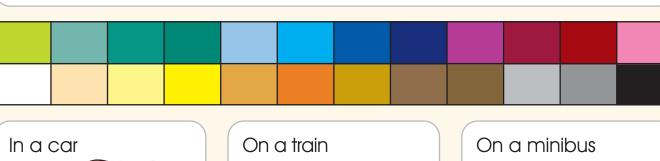


#### Questions to help you:

Which way did they go? What colour? What number bus? What was the number plate?









#### You can choose what to do next:

- talk to the police

If you want to talk to the police about your form tell them how to contact you on the next page

## You can:

- post the form to the police

### Keep the record of your report

It may have important information on it to help you talk to the police about what happened

You can photocopy the form for yourself

You can ask someone to photocopy it for you

### Do you want someone to help you talk to the police



Their name

Address



Telephone

# What to do next

Now you have filled in this Report it Form

• give the form to your support worker or care manager. Tell them what you want them to do with the form

choose who you want to tell

• take the form to a reporting centre

• take the form to a police station

## **Contact me**

Only fill this in if you want to talk to the police



How would you like us to contact you?

Your name?



Address

Postcode

#### Telephone Number





#### When is the best time to contact you?



Day time



Evening



About this form

### Information for Supporters and Third Party Reporters

Supporters

someone has asked for your help to fill in this Report it Form

Third Party Reporters

someone has told you what has happened and you want to Report it

This easy words and picture **Report it Form** is for people with learning difficulties and disabilities to report Crime, Hate Crime and Incidents.

You can use this **Report it Form** to report Disability Hate Crime. You can use the word only **True Vision Disability Hate Crime Reporting Pack** available from your local police or reporting centre or you can report online **www.report-it.org.uk**.

If someone asks for your help to fill in the **Report it Form** please make sure they can also look at the Reporting Book that comes in the Reporting Pack

This **Report it Form** aims to make sure that Disability Hate Crimes and Incidents are reported and recorded, crimes can be investigated, people can gain access to justice and victims and witnesses can be offered the support they want and need

The **Report it Form** can be used by the police and the Crown Prosecution Service as evidence so please give as much information as possible

If you or the person you are supporting do not want to talk to the police you can still use the form to say what has happened. **What you say may help other people**.

If you fill in the form and hand it to the police or other reporting centre, you will help the police, local councils, housing, social support and health services to find out what is happening in your local community. **They are all working together to stop Hate Crime** 

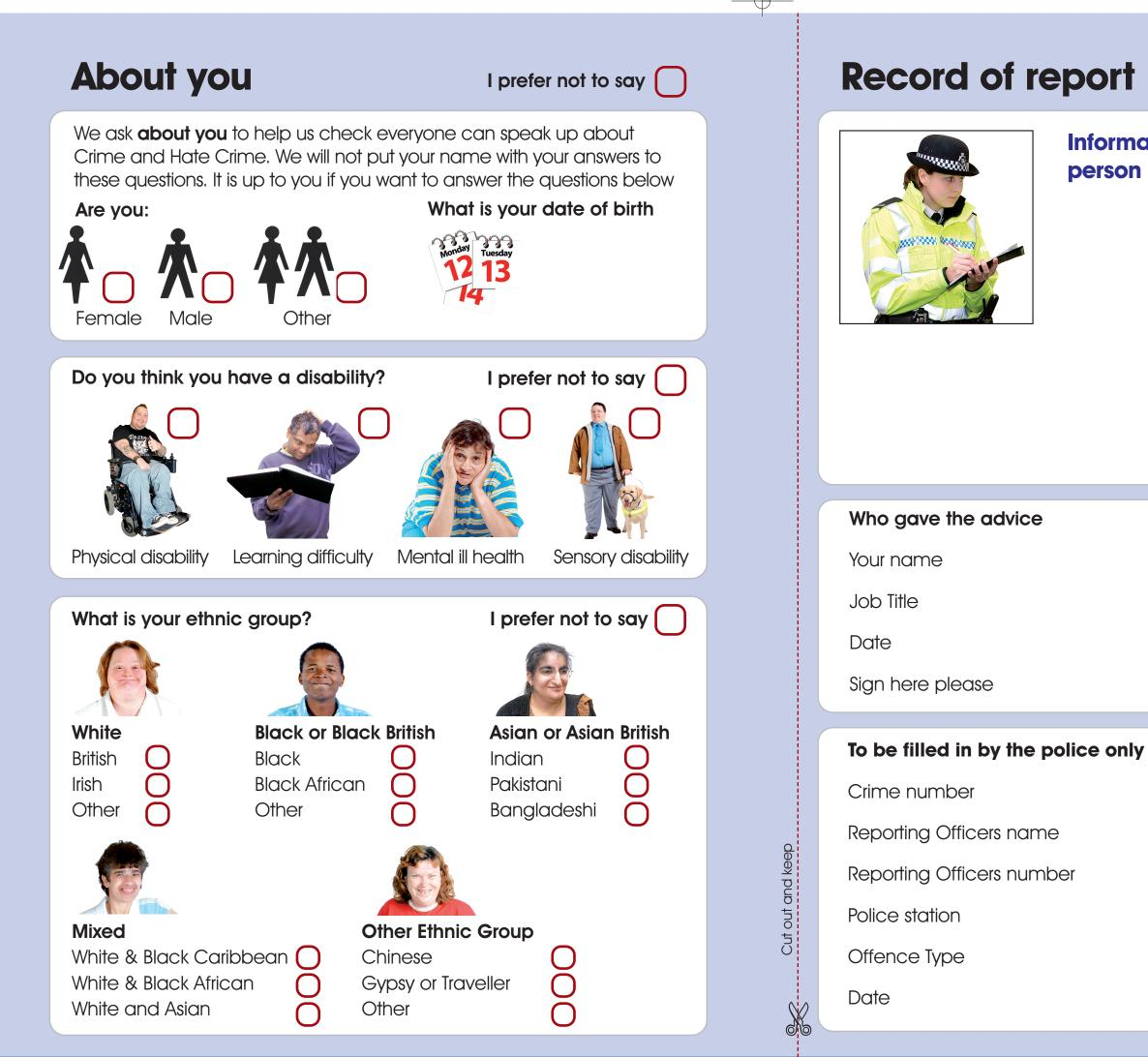
#### **Supporters**

Send the form to the police **only if** the person you are supporting as victim or witness has said they want the police informed and they have filled in the **Contact me** section

Make sure the form goes to the agency or individual as stated by the person you are supporting and they keep the record of their report

If this form has evidence of a serious crime then it should be sent to the police for them to look at what has happened. Tell the person you are supporting if this needs to happen and please explain why you think you should contact the police.

If you have agreed to help the person you are supporting to talk to the police please give your contact details on page 27



This record of your report is for you to keep



### Information and advice for the person making the report

31